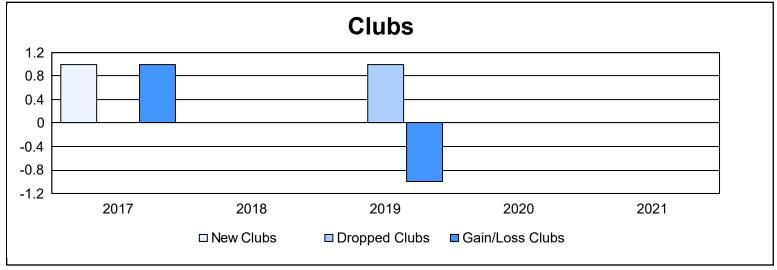
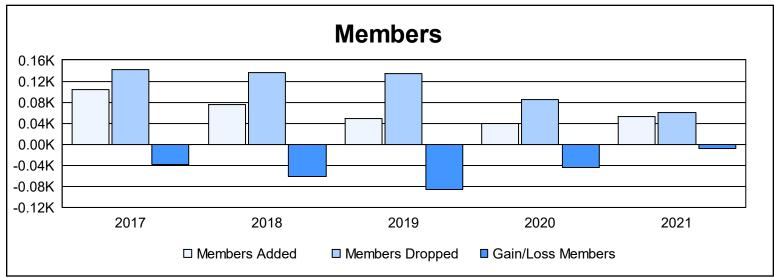
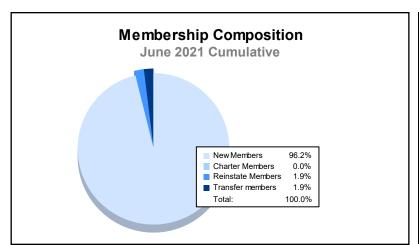
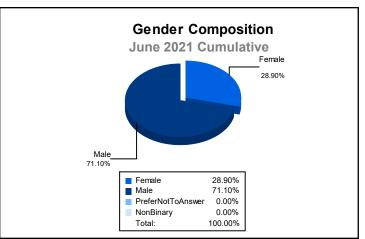
District 14 E As of June 2021 Cumulative

Year	New Clubs	Dropped Clubs	Gain/ Loss Clubs	New Members	Charter Members	Reinstate Members	Transfer Members	Total Member Added	Total Members Dropped	Gain/ Loss Members
2016-2017	1	0	1	70	31	2	1	104	142	-38
2017-2018	0	0	0	66	2	4	3	75	136	-61
2018-2019	0	1	-1	44	0	3	2	49	135	-86
2019-2020	0	0	0	39	0	1	0	40	85	-45
2020-2021	0	0	0	51	0	1	1	53	61	-8
Average	0	0	0	54	7	2	1	64	112	-48









MBR0065 Page 2 of 2 5/10/2022 2:53:33AM